

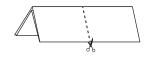
5. Open it up. The cut will be in the middle.



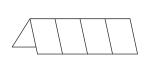
2. Open it up and fold it the "hamburger" way.



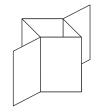
3. While still folded in the hamburger way, fold it in half again.



4. Cut half way up the middle folded line.



6. Open your paper and fold it in the hot dog way again.



- 7. Push the two ends, so an open box forms in the middle.
- 8. Fold pages to create a book.